




Mobile Suites
41 FKMB



Luxury from the word go.

Since 2003, DRV Luxury Suites have been the fifth wheels you long for, aspire to, and put at the top of your "someday" list. How do we do it? We begin by listening to you, our customers. Then we go to extreme lengths to give you everything you want in a high-end fifth wheel or luxury asset hauler — uncompromising quality, residential construction, luxurious appointments, no-excuses customer service, and the kind of four-season comfort that makes full-timing the time of your life.

When you choose DRV, you're not just buying another luxury fifth wheel. You're moving up to a true home on the road — one that will keep you safe, protected and worry-free, no matter where the next adventure leads. Now that you're ready to relax and enjoy life, choose the luxury coach that cries freedom every step of the way.











Room to live.

The 43 Manhattan showcases a gourmet kitchen with upgraded amenities that include a stainless steel residential refrigerator with matching convection oven, microwave oven, and residential style gas oven. The Manhattan boasts two large pantry cabinets, and a hidden spice rack, keeping function and space at the fore front without compromising beauty.

This floor plan also features our standard dinette that can be set in three different lengths to accommodate guests or a home office.







Mobile Suites 43 MANHATTAN

The 43 Manhattan shows off its space with the addition of a large bunkroom and full second bath, thoughtfully placed, providing extra privacy. This floor plan also features a grand staircase that leads to the master bedroom, bathroom, linen cabinet, and large washer/dryer closet. The dedicated laundry area allows for multipurpose storage and workspace should a washer and dryer not be needed.









Mobile Suites
41 RKDB



With DRV... you can have more.

Every model features a 20 cubic foot residential refrigerator, residential style gas oven, stainless steel dishwasher, convection microwave, soft-close drawer guides, hand laid luxury vinyl plank flooring throughout the main floor and upper deck, and a custom tile backsplash on solid surface countertops.

You will find king beds standard in most floor plans. The bedrooms also feature full underbed storage, which is perfect for our full-timers as they travel into different weather seasons. All master retreats provide nightstands, over the bed shelving, and independently controlled reading lights on each side of the bed.







It's in the details.

Engineered for dependability and lasting beauty, your Mobile Suite will be every bit as sophisticated as you are. Loaded with all the amenities of your home our industry envied 15" box tube frame means your new home on wheels is built strong to protect your investment and personal belongings.

The structural foundation isn't the only detail we focus on. The 3 1/4" thick insulated sidewalls protect you from whatever climate you travel to. Giving you peace of mind and true freedom knowing the details are covered.







Mobile Suites 39 DBRS3

The 39 DBRS3 checks all the boxes. Featuring a large residential kitchen, full dining, and entertaining space, half bath, and large master suite all for 41'.

Every Mobile Suite living room is completed with a 55" smart TV, fireplace, day/night roller shades, accent lighting, and residential furniture.

Never compromise on amenities even when a shorter floor plan is desired. Travel to all your destinations easier.





Capetown Veil

Elite Package Full Body Paint (Option) - Arctic Mist Also Available



Hawthorne Heights

Partial Body Paint (Standard)



Ozark Shore

Partial Body Paint (Standard)



Townsend Slate

Partial Body Paint (Standard)



Affinity - Valances, Sofa Pillows & Dinette Chairs



Moonstone - Valances, Sofa Pillows & Dinette Chairs



Columbian Maple Cabinets



Hazelnut Cabinets



Irish Cream Cabinets



Aurora Cream Countertops



Cashmere Sofas



Pebble Sofas



Slate Sofas



Portabello Flooring



Vaga Flooring



Ground Fog Carpet

The foundation of true freedom.

If there's one thing we've learned after all these years on the road, it's this: People choose DRV Luxury Suites because they're ready to *enjoy* life. They don't want to spend their time worrying about things like quality, construction and service. Which is why we put so much thought into them in the first place. Every DRV product is built to *last* — with our unique triple-stacked box tube frame, the thickest sidewalls in the industry, screwed and glued aluminum framing for unshakable stability, and dozens of no-excuses features that'll keep you safe, comfortable and worry-free, even when Mother Nature's at her worst.

At DRV Luxury Suites, we build each fifth wheel the same way we'd build our own home. And we appoint it with the finest luxury features available — lush homelike furnishings, cedar-lined closets and fireplaces, large French door refrigerators, stainless steel appliances, top-of-the-line electronics and more. Then we back it up with the best quality control and customer service in the industry. Every single coach is tested before it ever leaves the factory. And, if you should someday have a problem, rest assured, we'll get it fixed. No matter where you are. Day or night.

Structure

Custom engineered and tested 15" triple steel box tube chassis. Super strong foundation to build a lasting, high quality fifth wheel.

All-weather heavy duty aluminum floor system. The floor is screwed and bolted together and will not rot over time. We also refuse to use staples which eventually work up through the floor covering.

R-29 insulated frame floor system with three weather barriers.

Warm floors for extended or full-time use; keep out condensation.

Technology

New state-of-the-art Level-Up™ leveling system and industrial hydraulic system. Level your coach with the push of a button.

New automotive style Kodiak* disc brakes. Limited lifetime warranty; smoother stopping; shorter stopping distance; low maintenance cost.

Heavy duty Goodyear* H-rated 17.5" tires and aluminum eight-bolt wheels. Heavier load capacity. Special tread pattern to dissipate heat. Tires are regroovable for miles and miles of safe use. Wheels are lightweight and will not rust.

SeeLevel tank monitoring system. Uses sonar to provide instant and accurate readings of all tanks.

Livability

Screwed and glued construction. Solid; 16" o.c. stud spacing.

3.25" aluminum framed walls with R-16 insulated rating. Exclusive foam core vapor barrier. Lightweight; lower heating and cooling cost; noise reduction; eliminates chance of condensation.

Radiused aluminum roof rafters on 16" centers. More space; more insulation; improved water run-off; maximum load capacity per square foot.

R-25 insulated roof system with plywood and rubber or fiberglass covering. Improved weather barrier; sound deadening; low maintenance; lower heating and cooling costs.

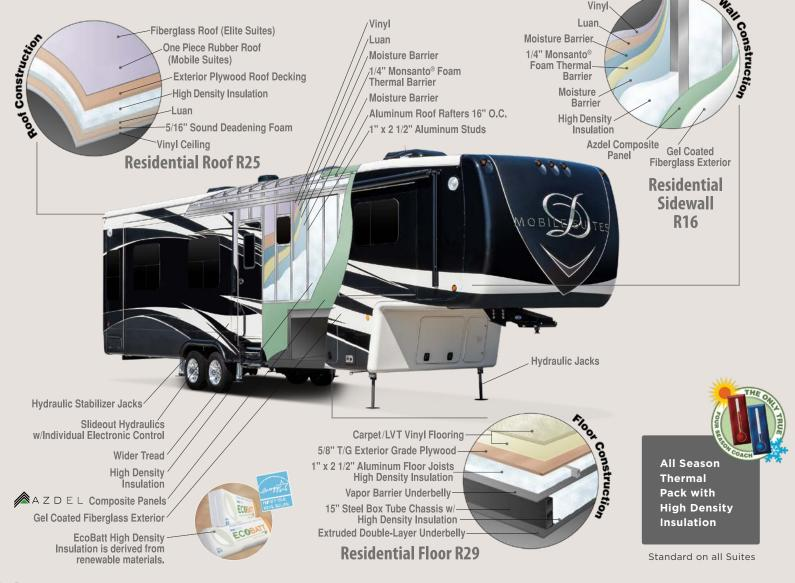
Soft touch interior ceiling. Sound proofing; easy to clean; extra insulation.

Refinements

Conveniently located wall switches control all lighting. Fingertip control of all task and decorative lighting.

Overhead LED room lighting on dimmer switches. Personal light control.

Designer raised panel cabinet doors and soft close drawers. Optimal storage; residential look; residential function.

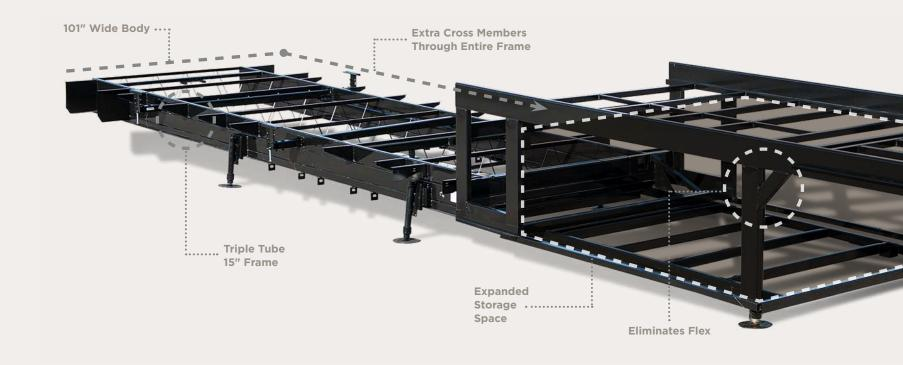



Reliability

- High pressure hydraulic lines with metal fittings
- Individual push-button slide room controls
- Industrial stabilizer jacks located and wind tested to provide maximum stability
- Heavy gauge UL copper wiring
- Residential copper water manifold

- Reliable LED lights
- Convenient lights at all exterior service locations
- Gel coat fiberglass walls and exterior doors
- Plywood roof decking
- Extra sound proofing in floor, walls and roof
- Ultra quiet ducted lo-pro A/Cs

- Automotive disc brakes
- Furnace return air replaceable filter
- Oversized basement storage doors with gas lift cylinders
- Custom painted exterior graphics
- Tough-skin, specially coated rock guard





Stacked triple-tube steel frame for 15" of maximum strength; the largest foundation on any fifth wheel in the industry.

Pinless hydraulic jacks are mounted at a 5-degree angle for maximum stability.

Commercial hydraulic rack & pinion slide-outs. All gear boxes are located inside the frame for the ultimate weather protection.

Residentially hung sidewalls are carriage-bolted into the floor for solid construction and superior strength.

R-16 residential insulation completely surrounds all of our walls and slides. Best insulation in the industry and eco-friendly!



Solid Box Steel Frame

The foundation is the most important part of your home. It needs to be strong, reliable and able to last the test of time. DRV's custom-engineered 15" triple box tube frame measures 101" wide – the largest, most rigid fifth wheel frame in the industry. This design eliminates flex around the pin box and allows us to frame even the upper deck with steel to open up the storage compartment, providing you with space to fit all your personal belongings.

DRV 6-Jack Level-Up System

Designed by DRV, our 6-jack level-up system provides quick and easy leveling and the strength to stabilize the coach when set up.



Our 3 1/4" walls are the thickest in the industry, giving you maximum insulation from noise and weather. The exclusive foam core vapor barrier eliminates condensation.

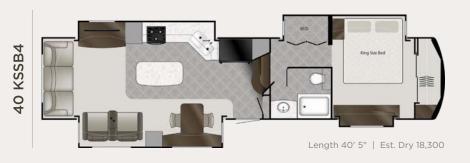
MORryde* I.S. Suspension eliminates the axle and leaf springs, allowing each tire to work independently. With 5 1/2" of travel per assembly, MORryde* I.S. will absorb road shock and protect your home for its lifetime. Commercial E-Z Lube* hubs surrounded by 8 large 5/8" stud bolts and standard automotive disc brakes round out the safety features of every DRV unit. Heavy-duty 17.5" Goodyear* tires provide increased load capacity while staying cool on long hauls. We use truck tires, not RV tires, to ensure better performance and peace of mind.

A copper water manifold comes standard, ensuring equal water pressure throughout your home. And each water line is clearly labeled and has its own shut-off valve, allowing you to isolate a single line without shutting off water to the rest of your home.



39 DBRS3 Length 39' 8" | Est. Dry 17,400





























Standards

Frame/Running Gear:

- Goodyear® 17 1/2" H-Rated Re-Groovable Tires
- Heavy Duty Grease Bolt Shackles w/Bronze Bushing
- Kodiak® Automotive Disc Brakes
- Heavy Duty Axles
- Commercial Grade E-Z Lube® Hubs
- 15" Triple Stacked Box Tube Frame
- 101" Wide Body
- Industrial Hydraulic System for Jacks & Lower Level Slides
- Electric Bedroom Slide
- Slide Outs w/Select Push Button Controls
- Pinless Hydraulic Front Landing Jacks at 5 Degree Outboard Angle

Construction: Floor

- 3" Thick Floor
- 14" O.C. Floor Aluminum Floor Joists
- Screwed & Glued Joist Construction
- 5/8" Tongue & Groove Plywood Flooring
- Residential Perimeter Heating
- Residential Rated R29 Insulation

Construction: Walls/Slides

- 3 1/4" Thick Walls/Slides
- 16" O.C. Stud Spacing
- Screwed & Glued Aluminum Stud Construction
- 1/4" Monsanto® Fome-Cor Vapor Barrier (Eliminates Condensation)
- 1/4" Thick Gelcoat Azdel Fiberglass w/Wood Backer
- Residential Rated R16 Insulation

Construction: Roof

- 16" O.C. Rafter Spacing
- Residential Rated R25 Insulation
- 1/2" Plywood Roof Overlayment
- Seamless, 1-Piece Rubber Roof
- Soft-Touch Vinyl Ceiling, Including Interior
 Slide-Out Ceilings

Exterior:

- Straight Roof Line w/8' Tall Interior Slide Out Height
- High Density Insulation
- Custom Painted Exterior w/Clear Coat
- Gelcoat Fiberglass Molded Caps
- Frameless Tinted Safety Glass Windows
- Five Exterior Security Lights

- Commercial LED Exterior Clearance Lights
- Amber LED Front Cap Turn Signal
- LED Docking Lights
- 78" Entry Door
- Metal Slam Door Compartment Latches
- Extra Thick Compartment Doors w/Gas Struts
- Motion Sensor LED Light Switches for Basement
- Washable Storage
 Compartment Liner
- Custom Enlarged Control Center w/LED Lighting
- Lend-a-Hand Exterior Grab Handle
- Power Awning w/LED Lights
 & Aluminum Weather Shield
- Water Pump Switch at Outside Hookup Center

Systems/Tanks:

- 50 Amp Service w/Detachable Cord
- 80 Amp 12 VDC Converter
- 100 Gal. Fresh Water Tank
- 75 Gal. Grey Water Tank w/Power Flush
- 50 Gal. Black Water Tank w/Power Flush
- SeeLevel Tank Monitoring System on All Tanks
- Residential Type 1/2"
 Water Lines

- Exclusive Copper Water Manifold w/Individual Shut-Off Valves
- Whole House Water Filtration System
- Multi-Switch Water Bypass System
- Slide Out Propane Tray w/Dual 40 Lb. Tanks
- 12 VDC Battery on Pull Out Tray
- 12 Gal. Gas/Electric DSI Water Heater
- 40,000 BTU Furnace w/Custom Plenum
- Residential 5 Duct Heating System w/6" Ducting
- Forced Heat Ducting to Tanks/Water System
- Fully Ducted A/C System w/Cold Air Return
- 15,000 BTU Low-Profile Main A/C
- Wired & Ducted Bedroom A/C w/Cold Air Return
- Third A/C Prep (All Tandem Axles)
- Triple 15,000 BTU Low-Profile A/Cs (All 43/44' Models)
- Solar Prep
- HD Roof Satellite Prep for Dual DVR Receivers
- HD Ground Satellite & Cable Prep
- Power HD TV Antenna

Interior: Luxury Living Room/Dinette

- Hand Laid Vinyl Plank Tile
- Residential Rebond Carpet Pad
- Plush Residential High Durability Carpet
- Columbian Maple/ Hazelnut/Irish Cream
 Solid Hardwood Cabinetry
- Solid Hardwood Fascia Trim Around Slide Outs w/LED Lights
- Solid Hardwood Cabinet Stiles (Pocket Drilled/Screwed)
- Concealed Cabinet Door Hinges
- Raised Panel Cabinetry
- Soft-Close Full Extension Metal Drawer Guides
- LED Interior Ceiling Lighting on Dimmer Switches
- Decorative Wall Clock (Most Models)
- Utility Closet w/Coat Storage & Centralized Control Station (Most Models)
- Interior Ceiling Fan (Most Models)
- Decorative 12V Light Sconces
- Custom Hardwood Dinette Buffet w/Solid Surface Top

- Dinette Table w/Hidden Leaf Extension
- (2) Hardwood Dinette Chairs w/Fabric Accent
- Crown Molding Throughout
- HD Wiring Throughout
- Residential Sofa w/Hide-a-Bed (Most Models)
- Residential Theatre Seating w/Center Console (Side Entertainment Models)
- Residential Recliners (Rear Entertainment Models)

Interior: Gourmet Kitchen

- 20 Cu. Ft. Residential Stainless Steel French Door Refrigerator
- Stainless Steel Convection/ Microwave
- Stainless Steel Residential Style Gas Oven
- Stainless Steel Residential Dishwasher
- Pull-Out 13 Gal. Garbage Can (Most Models)
- Deep Double Bowl Stainless Steel Sink w/Sink Covers
- Residential Kitchen Faucet
- Custom Hand Laid Tile Backsplash
- High Polished Solid Surface Countertops
- Custom Appliance Garage w/Pull-Out Tray (Most Models)

- Custom Over the Island Accent Light
- Lighted Pantries & Kitchen/ Bathroom Toe Kicks

Interior: Master Bath/ Hallway

- Hardwood Steps with Woven Inlay
- Hand Laid Vinyl Plank in Hallway/Bathroom
- No Carpet in Hallway
- Washer/Dryer Prep
- Heat & A/C Ducting in Bathroom
- Powered Fan in Bathroom (Exhaust Only)
- Sky-Light Over Shower w/LED Pot Light
- Porcelain Toilet w/Water Saver Spray
- Fiberglass Shower Pan w/Full Height Decorative Shower Walls

Options

Cabinetry (Standards):

- Columbian Maple
- Hazelnut
- Irish Cream

Décor (Standards):

- Affinity
- Moonstone

Flooring (Standards):

- Portabello Flooring
- Vaga Flooring
- Ground Fog Carpet

Counters (Standards):

• Aurora Cream

Entertainment:

- 60" LED Smart HDTV (Rear Entertainment Models Only)
- 32" LED HDTV Outdoor Entertainment
- Winegard® Trav'ler HD Auto Satellite
- · WiFi Ranger Wireless Router

Bedroom:

- Built in Front Wardrobe Safe w/Keyless Entry
- Queen Bed Suite
- Columbian Maple Folding Chair
- Hazelnut Folding Chair
- Irish Cream Folding Chair
- Sleep Number® Bed by Select Comfort

Systems/Vents/Fans:

- 15 BTU Ducted Lo/Pro AC -Bedroom
- Heat Pump
- Power Ventilator w/Switch
 Control Bedroom
- Splendide® Front Load 2 Piece
- Splendide® XC 2,100 Combo
- Generator Prep
- Onan® 5,500 Marquis Gold Generator w/Prep
- 2,800 Watt Inverter w/Four 6V Batteries
- Surge Protector w/Voltage Protection & Remote Display
- Heat Pads on All Tanks w/ Elbow Heater on Drain Pipe

Construction/ Running Gear:

- Power Cord Reel
- HBA Brake Cam
 (To be Ordered Special for Customers w/GM Trucks)
- MORryde® Step Above

Exterior/Awnings:

- Slide Toppers
- Power Dinette Slide Patio Awning w/Weathershield
- Slide Out Storage Tray (36" x 90")
- Audible Wireless Backup Camera System
- RVIA
- CSA

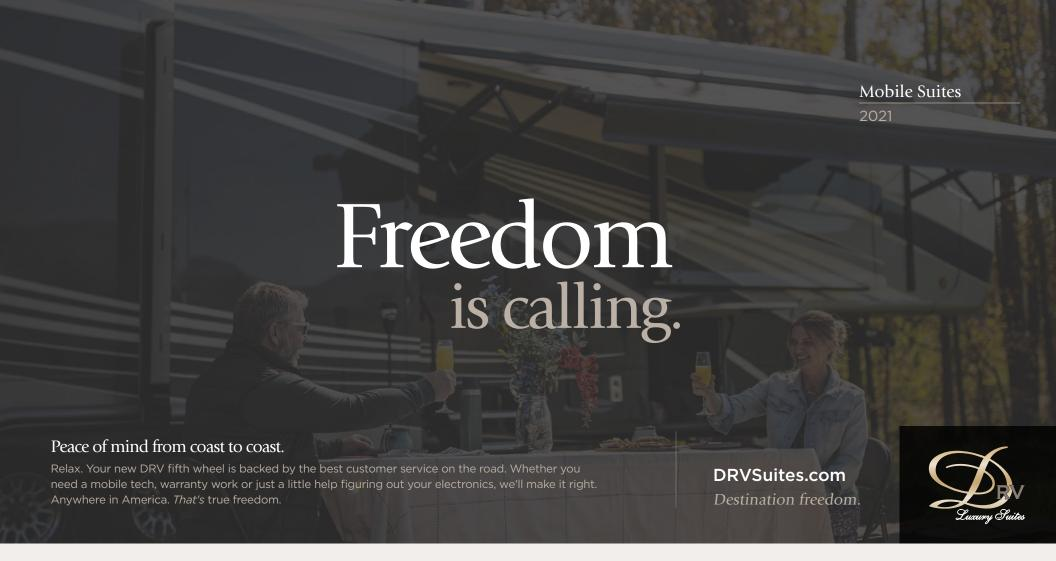
Partial Body Paint (Standards):

- Hawthorne Heights
- Ozark Shore
- Townsend Slate

Elite Package:

- One Piece Fiberglass Roof (N/A on Full House)
- Custom Molded One Piece Fiberglass Fender Skirts
- Custom Full Body Paint Scheme w/Window Silks and Striping on Slide End Walls
- High Polished Quartz Countertops
- Power MCD Roller Shades
- ASA In-Command System
- Sleep Number® Bed
- Dvson Vacuum Cleaner
- Hardwood Valances
- Capetown Veil Exterior
- Arctic Mist Exterior

This brochure is based upon the latest product information available at the time of printing. DRV reserves the right to make changes at any time to prices, colors, materials, equipment, specifications and models, and to discontinue models without notice or obligation. Color representations are as close as photographic/print reproduction will allow. All specifications are approximate and dimensions nominal. Text and/or photos may represent equipment or décor items which may not be included as a standard item in your model of choice.



www.suitesowners.com | Be sure to join our outstanding DRV owner's club!

