

DishDrawer® DD24SCTX7 FP US CA

Product Code: 84680-B

**Parts Manual** 

### **1** GUIDE TO USING THIS MANUAL

Brand: Fisher & Paykel

Voltage: 120V, 60H

Model: DD24SCTX7 FP US CA

Product Code: 84680-B

### Model

- The model covered by this manual is listed on the front cover.
- The information detailed in this manual is subject to change without notice. The latest version is indicated by the reprint date and replaces any earlier editions.

### **Kit Parts**

Kit components are shown in *italics*. Where a part number is shown against the descriptions for these kit components, they are also available as separate items. In addition, some parts may be supplied with these kits that are not available as separate items, and are therefore either not listed, or a part number is not shown against the part description in this manual.

### **Parts List Key**

italics	Kit components or parts included are shown in italics. Refer to above notes: Kit Parts.
NI	As a part reference, indicates the part is not illustrated on the diagram.
NOT USED	As a part number, indicates the diagram part reference is not used in this manual.

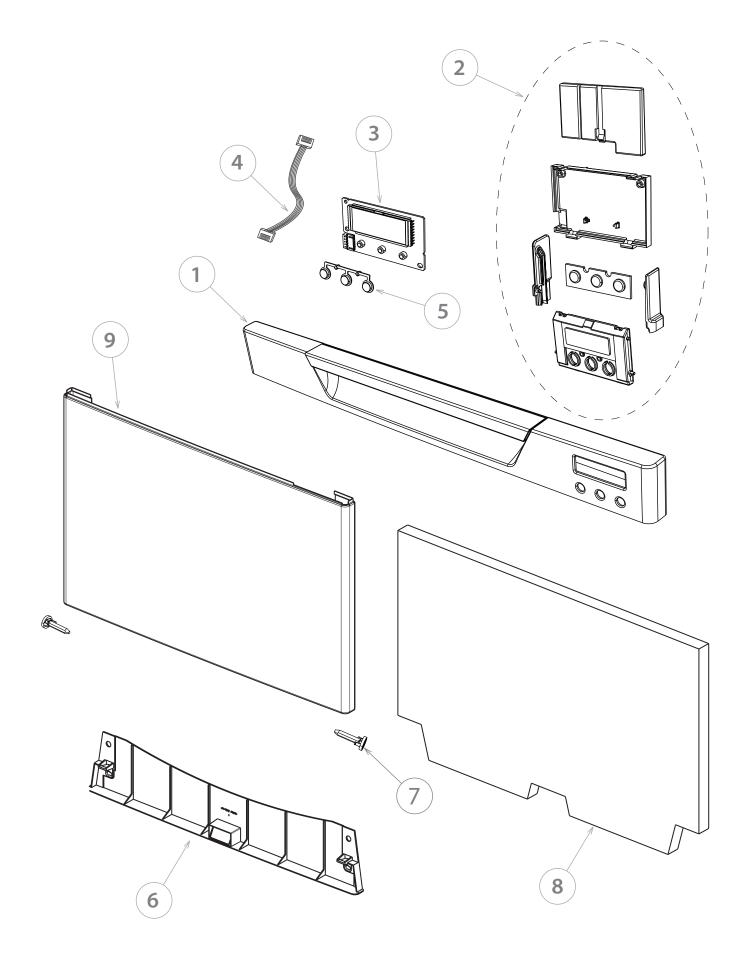
### CONTENTS

FRONT PANELS/CONTROLS	3
CABINET ASSEMBLY	5
LID & LINK ASSEMBLY	9
TUB & COMPONENTS	11
BASKET & RACKS	15
INSTALLATION COMPONENTS	17

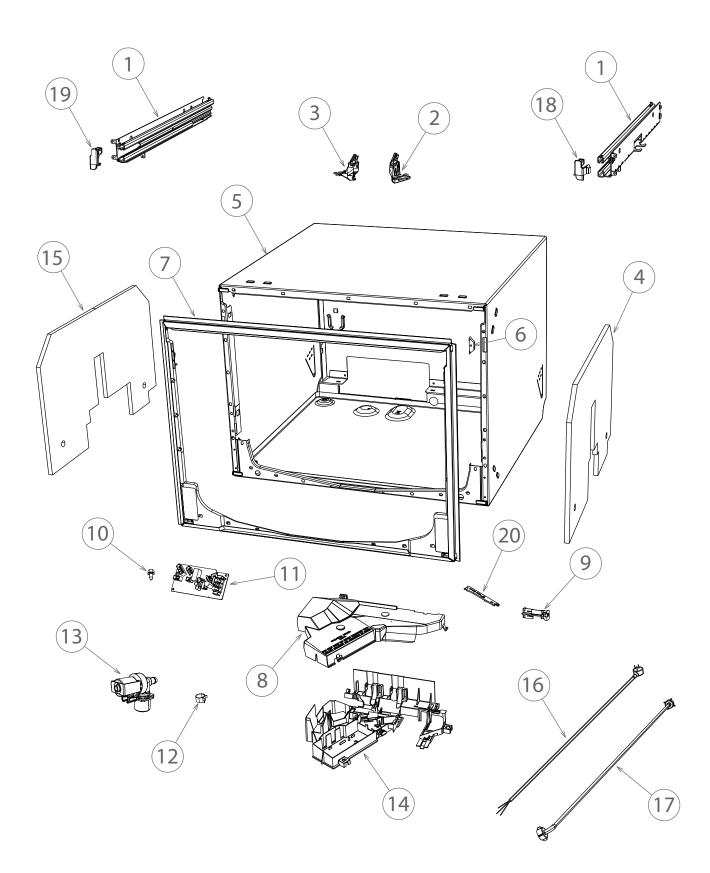
Fisher & Paykel Appliances Inc. 5900 Skylab Road Huntington Beach CA 92647

toll free: 1.888.9.FNP.USA (1.888.936.7872) fax: 949.790.8913 email: customer.care@fisherpaykel.com 2

# **3 FRONT PANELS/CONTROLS**



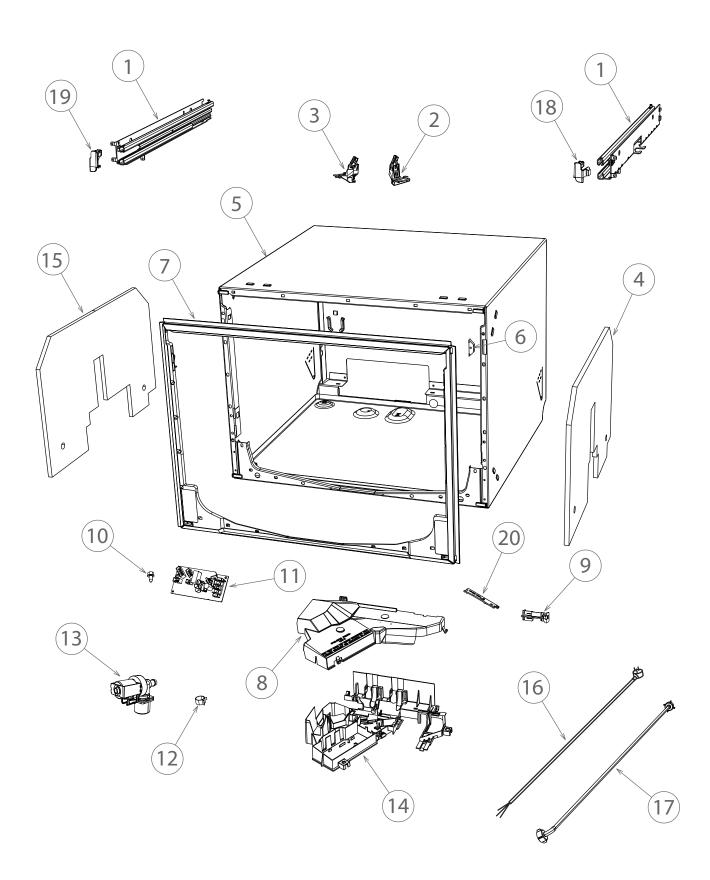
REF.	PART NUMBER	PART DESCRIPTION
1	510695	KIT HANDLE ASSY PH7 V2 SS
	Includes	HANDLE SCRBOS CLSC 607 SILVER
	Includes	HANDLE GRIP_SCRBOS CLSC 608V
	Includes	ANCHOR HANDLE CLASSIC 606
	Includes	COVER GRIP CLSC 608V SS
2	522899	KIT LCD HOUSING DD 606
	Includes	SEAL BUTTONS LCD CLASSIC
	Includes	HOUSING LCD BACK CLASSIC 606
	Includes	GUIDE LCD ASSY CLASSIC LH
	Includes	GUIDE LCD ASSY CLASSIC RH
	Includes	WEDGE HOUSING LCD CLASSIC
	Includes	LENSE LCD CLASSIC 606
3	522452	MODULE LCD 525CLASSIC BL NROHS
4	529854	HARNESS BADGE ISOLATOR 605
5	510593	BUTTONS LCD CLASSIC V2 SS
6	522469P	KIT INSERT DOOR 606 CLSC
7	524781	PIN DOOR MID GREY
8	522616	INSUL DOOR 606 CLSC 820 UPPER
9	522909	KIT DOOR ASSY UPPER TALL SX
	Includes	DOOR UPR TALL 606 CLASSIC SX
	Includes 522469	INSERT DOOR 6060 CLASSIC
	Includes	BRACKET INT SHIELD RH ROHS
	Includes	BRACKET INT SHIELD LH ROHS
	Includes 546692	SCREW ST 8X12MM TAB MTS
NI	524177P	DEFLECTOR DRYING DD60 SPARE



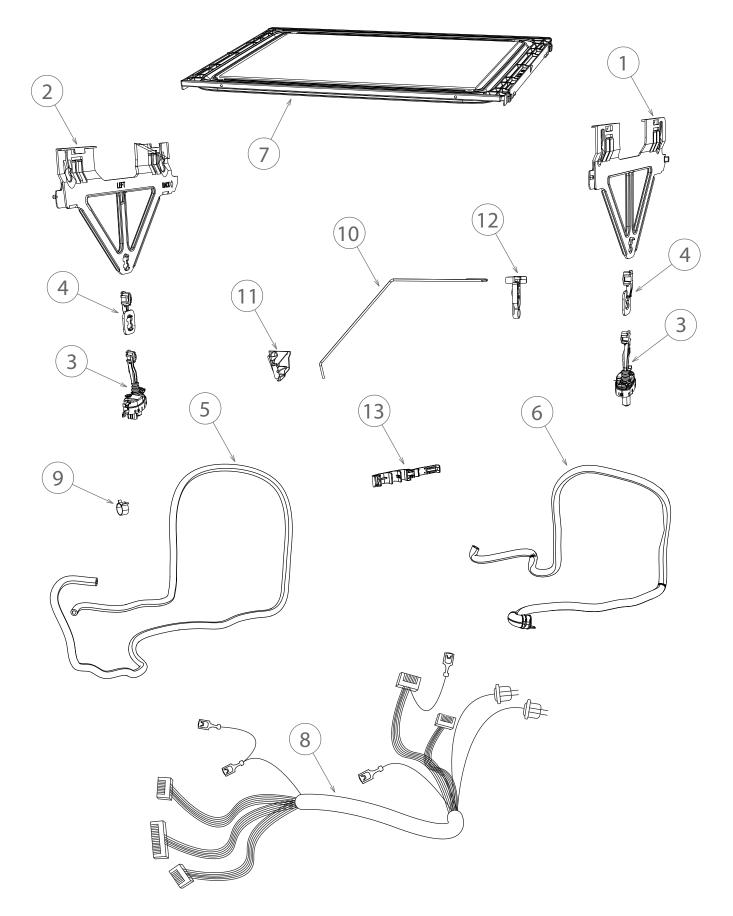
DWG 002563

6

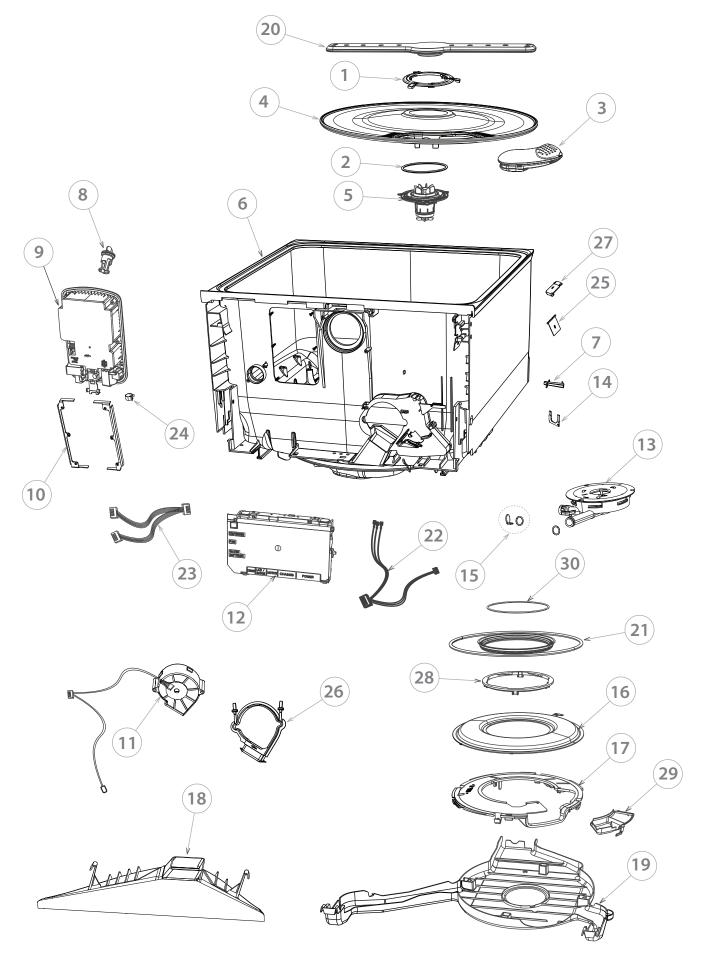
REF.	PART NUMBER	PART DESCRIPTION
1	524116P	KIT BRACKET SLIDE RH & LH ASSY
	Includes	BRACKET SLIDE RH ASSY X 1
	Includes	BRACKET SLIDE LH ASSY X 1
	Includes 556607	SCREW MC M5X10 TAPTITE X 6
	Includes	INSTR SHT SLIDE BRACKET SPARE KIT
NI	556607P	SCREW MC M5X10 TAPTITE (PKT 10)
2	522584	LATCH ASSY RH DD 606
3	522585	LATCH ASSY LH DD 606
4	522443	INSULATION CHASSIS TOP TALL
5	522917	KIT REPLACE CHASSIS DD60ST6
	Includes	CHASSIS SINGLE ASSY GALV
	Includes	INSTR SHT CHASSIS REPLACE PH3/5/6
	Includes	TAB TOP (2)
	Includes	INSTALL TAB TTA (2)
	Includes	INSTALL TAB TTB (2)
	Includes 522179	TRIM DDTALL COMOULD
	Includes 523277	PRISM TUB HOME 2MM LOW
	Includes	CORNER PLUG TRIM DD60T6 TALL
6	523277	PRISM TUB HOME 2MM LOW
7	522994	KIT TRIMSEAL DD60ST
	Includes 522179	TRIM DDTALL COMOULD
	Includes 523277	PRISM TUB HOME 2MM LOW
	Includes	CORNER PLUG TRIM DD60T6 TALL
8	527732	COVER MAINS FILTER
9	526250	RETAINER LINK
10	556082P	SCREW ST M4X12 XTITE HXW (PKT 10)
11	523247P	MOD CHAS 525 P5-1 SGL 120V
12	525466	CLAMP HOSE HERBIE TYPE E
13	529827	VALVE INLET SINGLE 605
14	522143	KIT HOUSING MAINS FILTER ASSY 605
	Includes	HOUSING MAINS FILTER 605
	Includes 527727	GROMMET 605 CHASSIS MODULE
	Includes 526250	RETAINER LINK (2)
NI	556607P	SCREW MC M5X10 TAPTITE PKT10
15	528822	INSULATION CHASSIS SINGLE
16	529695	FLEX MAINS 605 US



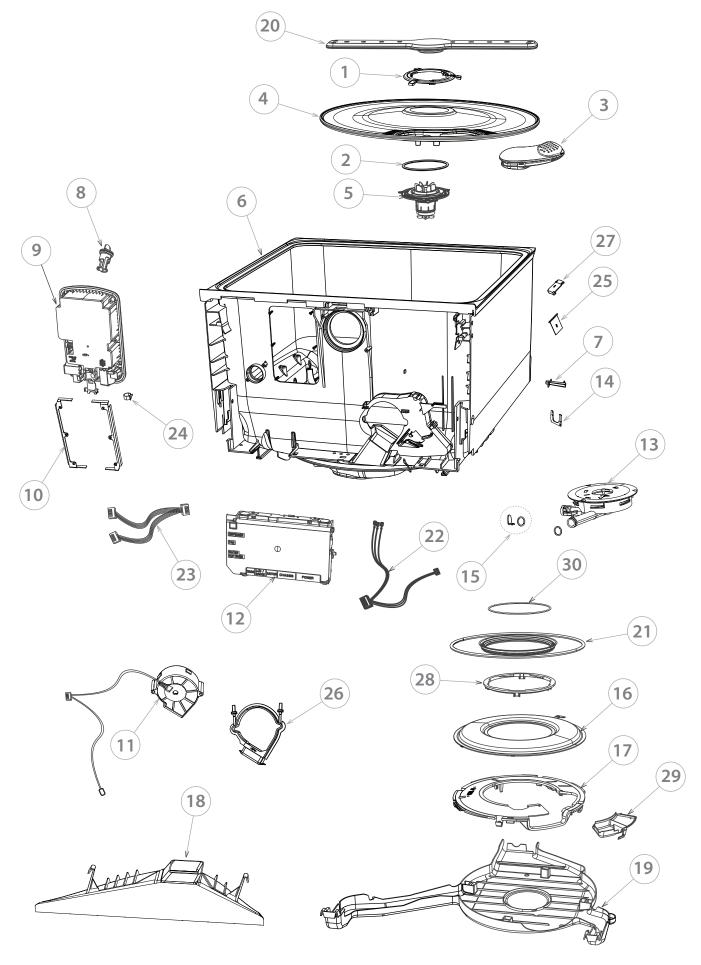
REF.	PART NUMBER	PART DESCRIPTION
NI	532017	TERM STRIP SADDLE NIPL
NI	556607P	SCREW MC M5X10 TAPTITE (PKT 10)
17	525970	HOSE INLET WIRSBO US
NI	525938P	WASHER WIRSBO US (PKT 10)
NI	526161	ADAPTOR HOSE INLET US
18	524783	CLIP TUB RELEASE RH MID GREY
19	524782	CLIP TUB RELEASE LH MID GREY
20	527727	GROMMET 605 CHASSIS MODULE



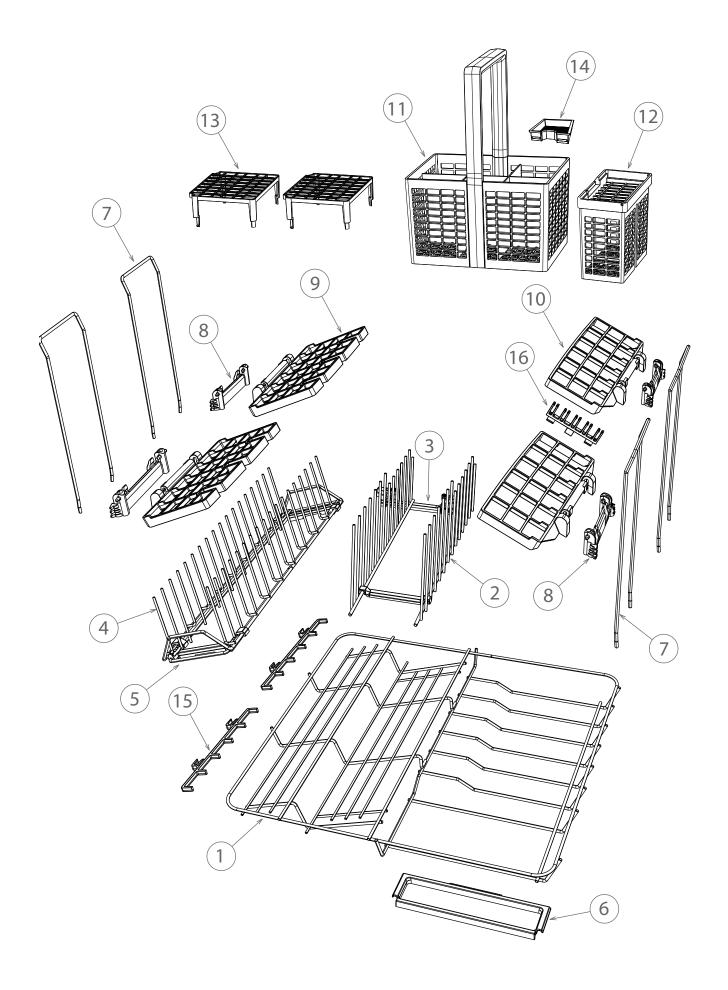
REF.	PART NUMBER	PART DESCRIPTION
1	529969	LID YOKE RIGHT
2	529970	LID YOKE LEFT
3	522085	KIT LID ACTUATORS 605 (PKT 2)
4	522296P	KIT ADAPTOR LID YOKE TALL TUB (PKT 2)
5	526837	HOSE FILL LOWER
6	522086	KIT DRAIN HOSE 605
	Includes	O RING CUFF SOCKET UL REC
	Includes	HOSE DRAIN UPPER ASSY 605
	Includes	FLAP VALVE DRAIN 605
NI	525798	KIT DRAIN HOSE EXTENSION 3.6M
	Includes	DRAIN HOSE EXTENSION (2)
	Includes 525482	CLIP WIRE DRAIN (4)
	Includes	DRAIN HOSE JOINER (2)
NI	527394	KIT DRAIN HOSE JOINER
	Includes 525482	CLIP WIRE DRAIN (2)
	Includes	DRAIN HOSE JOINER
7	529964P	LID ASSY PH5
8	522536	HARNESS CHASSIS LOWER DD60
9	528674	CLAMP HOSE TYPE 12232-17-4
10	528095	ROD LINK SUPPORT
11	528101	BRACKET LINK SUPPORT
12	528162	CLIP LINK SUPPORT
13	528537P	CLIP LINK TUB SIDE (PKT 10)



REF.	PART NUMBER	PART DESCRIPTION
1	524845	LOCKNUT FPLATE MID GREY
2	523049	O RING 238 SILICONE 40
3	524828	DRAIN FILTER ASSY FPOM 607 V2
4	524888	KIT FILTER PLATE OMOLD 60 MID
	Includes	FILTER PLATE OVERMOULD ASSY
	Includes 524845	LOCK NUT FPLATE MID GREY
5	528136P	MOTOR ROTOR ASSY 605 SP
6	524763P	KIT TUB TALL W/A 60T7 TXT ECO
7	528276	LIGHT PIPE TUB HOME 605
8	524837	BUNG ASSY DISPENSER R/AID MID GREY
9	524887	KIT DISPENSER MID GREY
	Includes	DISPENSER DISHDRAWER MID GREY
	Includes 526789	BRACKET DISPENSER SHORT (2)
NI	556155P	SCREW M3.5X14 PANTX K35 (PKT 10)
10	526789	BRACKET DISPENSER SHORT
11	522006	HARNESS & FAN ASSY
12	523725USP	MOD CTRL 525 P7 DD60 120V
NI	529041	PANEL CONTROLLER 605
13	522088	KIT MOTOR ASSY PH5
	Includes	MOTOR ASSY COMP PH5
	Includes 525058	SEAL HEATER PLATE/TUB
	Includes 525940	O RING CUFF SOCKET UL REC
	Includes 522178	O RING 208 DRAIN INLET
	Includes 529169	SEAL ELEMENT INNER 605
	Includes 529194	FLAP VALVE DRAIN 605
	Includes 522154	SHIM MOTOR ASSY 605
	Includes	INSTRUCTIONS SHIM MOTOR ASSY
14	528785P	HALL SENSOR PCB ASSY 605 ROHS
15	522150	KIT FLAP VALVE/O RING 605 (PKT 2)
	Includes	FLAP VALVE DRAIN 605 (2)
	Includes	O RING CUFF SOCKET UL REC (2)
16	522091	KIT HEATER PLATE 605 110V
	Includes	HEATER PLATE 605 110V
	Includes 525058	SEAL HEATER PLATE/TUB
	Includes 525940	O RING CUFF SOCKET UL REC
	Includes 522178	O RING 208 DRAIN INLET

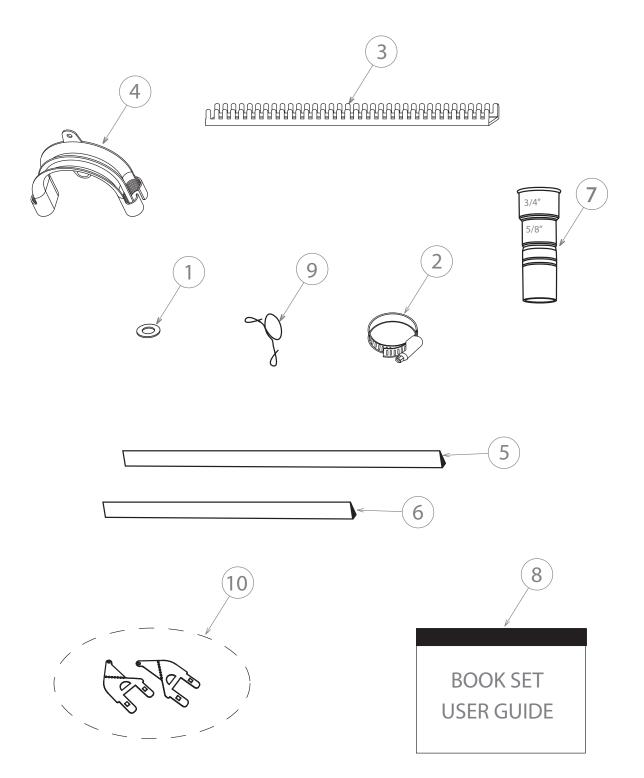


REF.	PART NUMBER	PART DESCRIPTION
	Includes 529169	SEAL ELEMENT INNER 605
	Includes 529194	FLAP VALVE DRAIN 605
	Includes 522154	SHIM MOTOR ASSY 605
	Includes	INSTRUCTIONS SHIM MOTOR ASSY
17	529151	LOCKNUT OUTER 605
18	522578	EXIT DUCT ASSY
19	529152	COVER WIRING CO-MOULD 605
20	524786	SPRAY ARM ASSY 607 V2
21	522089	KIT SEAL WASH 605
	Includes 525058	SEAL HEATER PLATE/TUB
	Includes 525940	O RING CUFF SOCKET UL REC
	Includes 522178	O RING 208 DRAIN INLET
	Includes 529169	SEAL ELEMENT INNER 605
	Includes 529194	FLAP VALVE DRAIN 605
	Includes 522154	SHIM MOTOR ASSY 605
	Includes	INSTRUCTIONS SHIM MOTOR ASSY
22	529683	HARNESS MOTOR PH5
23	526263	HARNESS DISPENSER PH3
24	528674	CLAMP HOSE TYPE 12232-17-4
25	528063	FLAP VALVE FAN HOUSING 605
26	529039	ISOLATION DRYING FAN 605
27	528064	RETAINER FLAP FAN HOUSING 605
28	522163	KIT LOCKNUT INNER
	Includes	LOCK NUT INNER 605
	Includes 522154	SHIM MOTOR ASSY 605
	Includes	INSTRUCTIONS SHIM MOTOR ASSY
29	529157	COVER CONNECTOR ELEMENT 605
30	522154P	SHIM MOTOR ASSY 605



## BASKET & RACKS 16

REF.	PART NUMBER	PART DESCRIPTION
1	522657	BASE RACK ASSY 606
2	523627	CROCK INSERT MP 7PS
	Includes	COMB LHS MP 7PS CTD
	Includes	COMB RHS MP 7PS CTD
	Includes	CLIP FRONT FOLDDOWN 94
	Includes	CLIP LOCKED FOLDDOWN
3	524146	KIT CLIP FRONT/BACK FD PH7
	Includes	CLIP LOCKED FOLDDOWN
	Includes	CLIP FRONT FOLDDOWN 94
4	523649	CROCK INS PA 60 ASSY
	Includes	COMB PA FIXED 60 CTD
	Includes	COMB PA MOVING 60 CTD
	Includes	CLIP PA FRONT 60
	Includes	CLIP PA BACK 60
5	524147	KIT CLIP FRONT/BACK PA
	Includes	CLIP PA FRONT 60
	Includes	CLIP PA BACK 60
6	523665	TRAP DOOR 48MM PHASE 7
7	522682	WIRE SUPPORT CUP RACK TALL
8	522694P	CLIP CUPRACK SEMIFLEX (PKT 4)
9	524179	RACK CUP LH DD60 100MM ASSY
	Includes 522694	CLIP CUPRACK SEMIFLEX
10	524180	RACK CUP RH DD60 80MM ASSY
	Includes 522694	CLIP CUPRACK SEMIFLEX
11	523404	CUTLERY BASKET 60 ASSY
12	522687	CONTAINER CUTLERY BASKET ASSY
	Includes	CONTAINER CB901
	Includes	CONTAINER LID CB 901
13	523488	ST INSERT C BASKET 60
14	523447	TABLET INSERT C 60
15	522691P	SUPPORT GLASS CLIPON (PKT 2)
16	523326	DD KNIFE CLIP COMBINED



REF.	PART NUMBER	PART DESCRIPTION
1	525938P	WASHER WIRSBO US (PKT 10)
2	528690	CLAMP HOSE DIA 32-14
3	525935	EDGE 160MM 22PKG020 UHMWPE US
4	525477	SUPPORT DRAIN HOSE
5	526772	TRIM CAVITY SIDE SGL CHARCL US
6	526773	TRIM CAVITY TOP CHARCL US
7	529075	DRAIN HOSE JOINER SGL US
8	590211	BOOK SET USER PH7 DES TXT US FP
	Includes	QUICK START PH7 DES TXT AA US
	Includes	QUICK START PH7 DES TEXT CA FR
	Includes	BOOK USER DISHDRAWER PH7 (EN)
	Includes	BOOK USER DISHDRAWER PH7 (FR)
	Includes	BOOK SERVICE & WARR'TY FP/EL
9	525482P	CLIP WIRE DRAIN (PKT 2)
10	524171	KIT INSTALL TAB SGL DISHDRAWER
	Includes	INSTALL TAB TTA (2)
	Includes	INSTALL TAB TTB (2)
	Includes	SCREW WS 8X5/8TWINFST MTSPH ZP (6)
NI	522865	KIT INSTAL DBL/SGL PH5/PH6 US
	Includes 525477	SUPPORT DRAIN HOSE
	Includes 525482	CLIP WIRE DRAIN (2)
	Includes 529872	DRAIN HOSE JOINER DBL US
	Includes 529075	DRAIN HOSE JOINER SGL US
	Includes 525938	WASHER WIRSBO US
	Includes 528690	CLAMP HOSE DIA 32-14
	Includes	SCREW WS 8X5/8 TWIN FAST (7)
	Includes 525935	EDGE 160MM 22PKG020 UHMWPE US
	Includes 526797	TAB TOP (2)
	Includes	FOOT TOOL 605
	Includes	FOOT TOOL 45MM 605
	Includes	INSTALL TAB TTA (2)
	Includes	INSTALL TAB TTB (2)
	Includes	CORNER PLUG TRIM DDTALL (4)
	Includes 527228	KIT TAPE UNDERBENCH
NI	590397	BOOK SET INSTL DD24 PH7 US CA
NI	522794	CARTON SLEEVE DD REPACK DD6056
NI	524085	KIT BRACKET CAVITY PH7

#### www.fisherpaykel.com



Copyright © Fisher & Paykel 2014. All rights reserved. The product specifications in this manual apply to the specific model described at the date of issue. Under our policy of continuous product improvement, these specifications may change at any time. Only use this manual if the product code on the front matches the product code on the serial label of the product.